

DENTAL ADHESIVE RESIN CEMENT SYSTEM

# PANAVIA Veneer LC (E 0197 Li L'Sakazu, Kurashiki, Okayama 710-0801, Japan

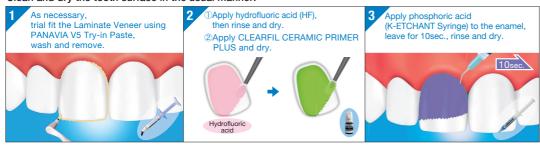




# **Cementation of Laminate Veneers**

## Silica-Based Ceramics

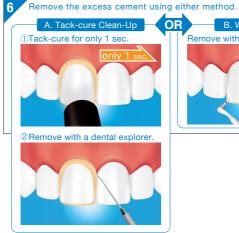
### Clean and dry the tooth surface in the usual manner.















#### Table: Light-curing time of each Restoration type

Restoration type and shade		Maximum restoration thickness	Type of curing light (Light intensity)		
			High- intensity BLUE LED (≧ 1500 mW/cm²)	BLUE LED (1000~1400 mW/cm²)	Halogen lamp (≧ 400 mW/cm²)
Laminate veneer			Curing time		
Silica-based ceramic (e.g. conventional porcelain, lithium disilicate)	BL shades, A1, A2, A3, A3.5, B1, B2	2.0 mm	Three times for 3 sec. or Twice for 5 sec.	10 sec.	20 sec.
	Other shades			20 sec.	
Hybrid ceramic, composite resin	- All shades				
KATANA Zirconia STML/UTML/YML, KATANA Zirconia Block STML		1.2 mm			

# **Cementation of Inlays/Onlays**

## Composite Resin

#### Note: Confirm the restoration thickness (<2mm

Clean and dry the tooth surface in the usual manner.



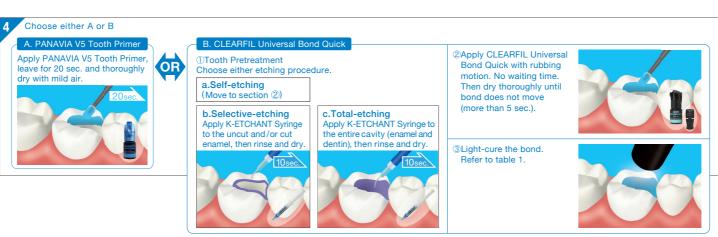




Table 1: Light-curing time of each light source (For CLEARFIL Universal Bond Quick)

Type of light source (Light intensity)	Curing time	
High-intensity BLUE LED* (More than 1500 mW/cm²)	5 sec.	
BLUE LED* (800-1400 mW/cm²)	10 sec.	
Halogen lamp (More than 400 mW/cm²)	10 sec.	

The effective wavelength range of each dental curing unit must be 400 - 515 nm. \* Peak of emission spectrum: 450 - 480 nm.

#### Table 2: Light-curing time of each Restoration type (For PANAVIA Veneer LC Paste)

. 45.0g 04g0 0. 04					
Restoration type and shade re		Maximum	Type of curing light (Light intensity)		
		restoration thickness	High- intensity BLUE LED (≧ 1500 mW/cm²)	BLUE LED (1000~1400 mW/cm²)	Halogen lamp (≧ 400 mW/cm²)
Inlays, onlays			Curing time		
Silica-based ceramic, hybrid ceramic, composite resin	All shades	2.0 mm	Three times for 3 sec. or Twice for 5 sec.	10 sec.	20 sec.
KATANA Zirconia STML/UTML, KATANA Zirconia Block STML		1.2 mm			